MW826STH BenQ DLP Projector

FEATURE HIGHLIGHTS

- 3,500 ANSI LUMENS HIGH BRIGHTNESS
- 0.49 SHORT THROW RATIO

duct Specification

- POINTWRITE INTERACTIVE SOLUTION COMPATIBLE
- LAN CONTROL
- USB POWER & HDMI / MHL READY
- SMARTECO POWER SAVING TECHNOLOGY






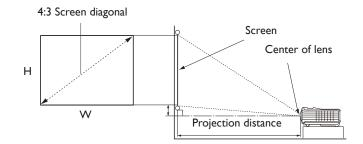
Projection System	DLP Single 0.65''WXGA					
OMD type	DC3 DMD chip					
lative Resolution	1280 x 800 pixels					
rightness	3,500 Lumens					
Contrast Ratio*	20,000 : 1					
Display Color	I.07 Billion Colors					
spect Ratio	Native 16:10 (5 aspect ratio selectable)					
ight Source	Lamp					
ight Source life**	Normal 6000 hrs; Economic 10000 hrs; SmartEco 10000 hrs; LampSave 15000 hrs					
hrow Ratio	0.49					
Loom Ratio	Fixed					
eystone Correction	I D, Vertical +/- 30 degrees					
Projection Offset	105%±2.5% (Full-Height)					
rojection Size	70''~120'' / 120''					
uilt-in Speaker	10W × 1					
ecurity	Security Bar, Kensington lock					
eature	SmartÉco Power Saving Technology, 0.61 Short Throw Ratio, Designed for Education & IWB					
esolution Support	VGA (640 × 480) to WUXGA_RB (1920 × 1200) *RB-Reduced Blanking					
lorizontal Frequency	15~102KHz					
ertical Scan Rate	23~120Hz					
DTV Compatibility	480i, 480p, 576i, 567p, 720p, 1080i, 1080p					
ideo Compatibility	Frame Sequential: Up to 720p					
. ,	Frame Packing: Up to 24 Hz 1080p					
	Side by Side Half: Up to 60Hz 1080p					
	Top Bottom: Up to 60Hz 1080p					
ower Consumption	260W (typical)					
tandby Power Consumption	Standby <0.5W, Network standby <2W					
ower Supply	AC 100 to 240 V, 50/60 Hz					
roduct Dimensions ($W \times H \times D$)	296 x 239 x 120 mm					
roduct Weight	2.6 kg (5.7 lbs)					
loise Level (Normal / Eco)	33 / 29 dBA					
perating Temperature	0 ~ 40°C					
ccessories (Standard)	Remote Control					
	Power Cord (by region)					
	Warranty card (by Region)					
	User Manual e-edition					
	Quick Start Guide					
ccessories (Optional)	PointWrite PW02					
	FingerTouch PT12					
	Spare Lamp Kit					
	Wall Mount					
	Dust Filter					
On Screen Display & Launcher Language	Arabic / Bulgarian / Croatian / Czech / Danish / Dutch / English / Finnish / French / German / Greek / Hindi / Hungarian / Italian /					
	Indonesian / Japanese / Korean / Norwegian / Polish / Portuguese / Romanian / Russian / Simplified Chinese / Spanish / Swedish /					
	Turkish / Thai / Traditional Chinese (28 Languages)					

* The Contrast is measure by Full On Full Off standard. **LightSource life results will vary depending on environmental conditions and usage. Actual product's features and specifications are subject to change without notice.





Distance Chart



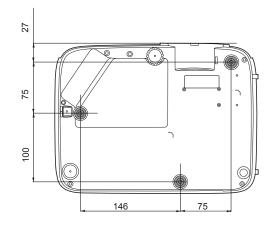
Screen Size			Distance	Lowest /	
Diagonal		Height	Width from Screen		Highest Lens position
inch	mm	mm	mm	mm	mm
70	1778	942	1508	739	47
80	2032	1077	1723	844	54
90	2286	1212	1939	950	61
100	2540	1346	2154	1055	67
110	2794	1481	2369	1161	74
120	3048	1615	2585	1267	81

*The screen aspect ratio is 16:10 and the projected picture is in a 16:10 aspect ratio.

Dimensions



Ceiling Mount Chart



Ceilling/Wall Mount screw: M4 (Max. Length = 25 mm; Min. Length = 20 mm) Unit: mm



https://www.benq.eu/en-eu/business/index.html

Benq

© 2020 BenQ Corp. Specifications may vary by region, please visit your local stores for details. Actual product's features and specifications are subject to change without notice. This material may include corporate names and trademarks of third parties which are the properties of the third parties respectively.

SCAN ME